



The newsletter of the Chicago Woodturners, 30 years of craft, technology and tradition https://www.chicagowoodturners.com/

September 2021

Contents

- Curls
- AAW News
- Last Month's Meeting
 - Secretary's Report
 - Membership Report
 - o Raffle
 - Demonstration Reports
 - Gallery Selections
- TOC News
 - Venue
 - Demonstrators
- CWT News
 - Last Month's Events
 - Upcoming Events
 - Calendar for 2021
- For Sale, Trade, or Wanted
- Reference
 - Board of Directors and Committee Chairs 2021
 - About Us

President's Curls

September, 2021

Summer is rapidly disappearing and soon we will all be forced by the weather to get back into our shops. Is that really a bad thing? With all that's happening in the world right now, I think I prefer working with wood. In any case, the Chicago Woodturners had a busy August. We spent two days at the Chicago School of Woodworking turning for Empy Bowls and



Beads of Courage. Please see the full accounts by Marie Anderson and Paul Shotola.

The Empty Bowls for Food sale is scheduled for September 11 at the Batavia Boardwalk Shops, where we were last year. Please contact Marie if you have any items for the sale or wish to volunteer to work that day. The Beads of Courage Boxes will be delivered at the end of September.

Paul Shotola has some observations on "playing the odds" which are included in the CWT news section.

The attendance at the August meeting, live, at Christian Liberty, was almost typical for the summer months. and I expect the numbers will pick up as we segue into fall. For those who are still unwilling or unable to attend in person we will again broadcast the meeting. Maybe this month we can avoid the gremlins who plagued us in August.

I hope you voted for the AAW Board of Directors. If you didn't vote, you can't complain about the outcome.

Be sharp, be safe and wash your hands.

Andy, still at a safe distance.....

AAW and other News

Board of Directors Election

Six candidates were presented for the AAW Board of Directors, Carlos Angulo, Sally Burnett, Ronald Day, Chuck Lobaito, Mike Summerer and Kimberly Winkle. The Election closed August 31 and votes could only be done electronically. Check the website to see the results.

Annual Symposium

An in-person AAW 36th Annual International Symposium has been scheduled for June 23-26, 2022, in Chattanooga, TN. This large, action-packed experience marks the celebrated comeback of AAW's Symposium after a two-year virus-related hiatus. There will be plenty of demonstrations and panel discussions, a jam-packed trade show with exhibitor booths, inspiring exhibitions and Instant Gallery, auctions of turned art, charitable initiatives, networking opportunities, and more. Mark your calendars!

AAW IRD Calendar.

A new section for the AAW website, the IRD calendar, lists upcoming interactive demonstrations available. Most are priced between \$7 and \$15. One of our members, **Roberto Ferrer**, has done a number of these.

AAW Virtual Events

Simon Begg, 4PM Eastern, Saturday September 25, 2021. German Ring Turning Beth Ireland, 3PM Eastern, Saturday October 23, 2021. Using the lathe to make Stringed Instruments

WIT Presents

There will not be a WIT Presents in August. So, watch here for upcoming information on our presenter for September. The WIT Committee did, however, have a WIT room in the AAW's Virtual Symposium.

Record Power Live Woodturning Demonstrations from Australia and England

A series of free 'Interactive Remote Demonstrations' (IRD's). To be put on their mailing list for upcoming demonstrations, send an email with RSVP in the subject line to miked@recordpower.co.uk Your log-in details will be sent in return.

Pat Carroll's Meet the Woodturner

A free series of discussions with woodturners from all over the world. Anyone who wishes to join should email Pat at meetthewoodturner@gmail.com and you will be put on the mailing list for future events.

Secretary's Report

August 2021

Tonight's demonstrator was Roberto Ferrer, showing us surface carving to create texture. Paul Pyrcik did our Gallery review.

There was a short delay in starting things off, trying to set up the video streaming challenged Jerry's normally impassive temperament.

AAW news

Virtual events: Saturday August 28, 2021 Laurent Niclot, Miniature Teapots Saturday Sep. 25, 2021 Simon Begg, German Rings Saturday Oct 23,2021 Beth Ireland

TOC 2022

Al reported that there is a planned kick-off meeting for September 16, 2021 where agenda and planning will be discussed in detail. Al also reported that he received news that the Crown Plaza, the site for TOC, has been sold to a large Hospitality Group in Texas. He will report as soon as he has made contact with the obviously new Event Coordinator, hopefully this will be all for the better.

Beads of Courage

An assembly and turning event is planned to make beads of courage boxes, in a relatively new way, for August 28, 2021 at the Chicago School of Woodworking. See Al Miotke if you can participate.

Pens for Troops.

Andy reported he has about one hundred pens in stock now. Plans are to build up the stock to at least a couple of hundred before making a shipment.

Empty Bowls.

August 29, 2021 is the date for the turning gathering at the Chicago School of Woodworking to build more stock for the Sept 11, 2021 SALES EVENT in Batavia. See John or Marie for additional details.

Outreach

Rich Hall-Reppen will assist with determining how to fill an application to participate with The Boy Scouts gathering. Plans will involve having the scouts turn a keepsake piece. Andy and Al indicated we still have blanks for the whistles and compasses we used in the past. Details will be made available as soon as possible.

Safety

Tonight's safety tip dealt with The First Cut A B Cs. Every woodturner should remember the ABCs Anchor, Bevel, Cut. We all sometimes try to make things more complicated than they should be. This is a good practice to master because it is useful with every turning tool you will be using. The confidence you will gain by properly presenting your cutting edge to your work will go a long way to make you a safer turner. A hand-out was distributed.

Membership

Tonight, a hot summer night, kept our members attendance to 25, not too bad considering this is the second in person meeting since resuming. Hopefully streaming allowed more members to participate.

Member news

Brenda announced that The Holiday Party is set Dec 14,2021 at the Golf Center in Des Plaines. Everyone is looking forward to meeting in person.

Raffle

The last member made Raffle piece, in this series, was a Saturn plate with illusion basket treatment, made by Jason Clark. The lucky winner was Dave Bertaud.

Gallery Review by Paul Pyrcik. Demo by Roberto, read details in Paul Rosen's demo review.

Respectfully submitted by Frank Pagura, Secretary

Membership

Brenda Miotke & Stan Herman

We ended the evening with 25 in-person members and an unknown number of internet members attending our last meeting.

We had no guests and no new members reported.

If you have paid your membership dues for 2021, have not received a membership card yet, and want one, contact Brenda Miotke by email bkmiotke@comcast.net or snail mail:

Brenda Miotke 920 North Sumac Lane Mount Prospect, Illinois 60056

Although you can join (or pay dues) at any time, dues for Chicago Woodturners cover the calendar year. You may pay dues with cash or a check: \$30 for an individual membership or \$40 for a family membership made out to Chicago Woodturners. Single membership for anyone under the age of 25 is \$10 per year. Our new treasurer is working on a program to allow for credit or debit card payments.

Raffle

This month we return to on-site raffles. Raffle duty has been assumed by Stan Herman and Brenda Miotke.

Demonstration Report

Adding Textures to Turnings



Our demonstrator for the month of August, 2021, was Roberto Ferrer. Roberto is both a turner and a sculptor. His innovative use of a grinder, in combination with a creative holding jig, has allowed him to make

allowed him to make windmill-like wall hangings like none other seen before. You can see examples in his meso-American series on his website, www.ferrerstudioart.com. But the subject of his presentation this evening was to show us how he achieves surface ornamentation of turned bowls using carving tools or rotary bits in a Dremel tool.

Roberto enjoys adding texture to the outside of his turnings. He turns at about

800 rpm, or faster for smaller pieces. He doesn't like to use sandpaper because it makes his tools dull. Instead, he prefers carving. He has a beautiful set of "Swiss Made" carving tools with octagonal handles and and relatively long, shiny steel blades. The handles of the tools have a number code, such as "7/12," where the "7" defines the shape of the tip while the "12" tells us the diameter of the steel, in millimeters. With carving tools, Roberto says you "follow the grain." His carving appears on the top of a flat bowl, with a small central depression, *a la* Graeme Priddle. Or the







carvings can be limited to the rim of a platter, or to the entire outside of a traditional bowl.

To hold the piece, Roberto likes to make threaded inserts which fit onto the headstock. These inserts can accept a circular plywood disk, against which the top of a bowl will be placed. He then attaches a scroll chuck to the tail stock end of his lathe and places a self-turned "soft touch" between the chuck and the base of the bowl. His process is to draw pencil lines on the turned piece, and then carve using these lines as a guide.

Roberto also demonstrated the use of reciprocating carving tool on his turnings. Three different sizes of rotary bits were also demonstrated, each of 1/8-inch diameter so it would fit into a Dremel tool. Roberto uses a router speed controller to adjust the rpm of these bits. He starts with the larger bit and then progresses through the intermediate and small sized bits to incise his patterns into the turnings.

On some of his turnings, you will find Roberto likes to use milk paint. He likes to use the "Old Fashion" brand, which until recently was available through Rockler, but is still advertised as available on Amazon. Milk paint is available in a wide variety of colors. In practice, Roberto will apply the dark colors first, then after drying overnight, the light. He will apply milk paint to the entire outside of the bowl and leave the inner



surface natural. Or he may limit application to just the rim, as an accent. The addition of color can be striking.



I recently had an opportunity to visit briefly with Roberto at his home. Stacked in his driveway were some "cookies," which are made by a bandsaw mill that cuts through a tree trunk oriented in a vertical position, as it would have stood when alive. Roberto had separated each cookie with a pair of one-inch square stickers, to allow air to circulate on both the upper and lower surface of each. My guess is that each of these pieces is destined to become one of Roberto's signature wall hangings. About 30 feet away was a collection of vertical slabs, each about 4-inches thick, which appear to have been cut with a chainsaw. Clearly, this was the home of a wood turner.

Drawing is something that seems to be an early talent for Roberto. In his recent online interview with David Ellsworth at the AAW meeting just past, Roberto

mentioned that even in grade school, he would often do drawings during his classes. Was it a childhood artistic compulsion? Was he following the example of a sibling, a parent, or a mentor? Apparently, none of the latter. But when I asked, he mentioned something he learned from his father, who said, "If you do something, just make sure you do it right." I think we can all agree that Roberto is following his father's advice.

Gallery

The Gallery is available on the Chicago Woodturners website, https://www.chicagowoodturners.com where galleries from past meetings are also available.

Now that we are again meeting in person, bring your gallery submission to the meeting. Let's hope we can keep doing it this way for a while.

This month's featured selection is the rocking box by Rich Nye. While the piece is technically great, what is most interesting is the finial. Rich had to redo it because he mislabeled the wood on the bottom. He had to make a new finial to match what he had written.



Turn-On! Chicago

Turn On Chicago! 2022, has a confirmed date of July 29-31, 2022, at the Crowne Plaza Northbrook hotel and convention center. Mark your calendar. With this much advance notice, everyone should be able to make it and it is destined to be our best event ever. We have a new and improved location, a great team of organizers, a talented and entertaining group of demonstrators, and a yearning for a post-COVID party.

Our demonstrators are

- Andy Cole- Bowl turning, nested sets, interesting ham and eggs project
- Cynthia Leigh Carden Pyrography and Coloring
- Eric Lofstrom Skew -3 axis raindrop, bowl with painting
- Avelino Samuel hollow forms with spiral carving, making collars and finials
- Jacques Vesery to be announced
- Beth Ireland- to be announced

Turn-On Chicago is now less than a year away. There is a lot of work to do to get ready for this major regional event that will draw over 200 people including demonstrators and vendors, and we need the help of many members to make it a success. On September 16, at 6 pm we will hold a planning meeting via Zoom. All Committee members will receive the meeting details by email but all members are encouraged

to attend. Contact Al Miotke at <u>abmiotke@comcast.net</u> if interested in learning more about the symposium, what is involved in preparing for the event, and receiving the Zoom login information.

Al Miotke has reached out to all TOC 2021 volunteers and there is still room for additional volunteers. See

if you fit in anywhere below.

Position	Roles	2022 chair
Chairperson	*Establish schedules *Establish and monitor budgets *Monitor deliverables of the other chairpersons *Address challenges that could impact the goals of the symposium *Act as primary liaison with the Hotel/conference center.	Al Miotke
Demonstrators	*Develop a demonstrator list that provides a good mix of rotation topics *Contact potential demonstrators and confirm attendance *Develop contracts and get prompt signatures *Obtain needed documentation from each demonstrator including topic titles and descriptions, headshot, representative photos of work, handouts *Act as liaison on all demonstrator issues until the symposium is over *Determine equipment and wood needs of each demonstrator *Organize transportation to and from the conference center	Al Miotke
Facilities	*Create a list of all items needed to be transported to the 5 classrooms and the war room including Lathes, tools, supplies, AV equipment *Find a truck to move all equipment to and from the conference center *Organize a plan to move all materials and setup each classroom and the war room.	Kurt Wolf- Klammer Peter Paul Frank Magnifico
Registration	*Manage all on-line and in person registrations *Maintain a file of all registered attendees and what they signed-up for *Handle request for information from prospective attendees *print badges, and tee shirt vouchers	Scott Barrett
Finance	*Manage all financial transactions *Maintain reports of the TOC actuals against the budget *Provide expense checks as required	Scott Barrett
Webmaster	*Create and manage all aspects of the TOC website working with the other committee chairs on content. *Set up Credit card support for the Auction *Support Auction database for printing invoices	Scott Barrett

Marketing Materials	*Format and develop the booklet provided to all attendees *Print the booklet and deliver to the person in charge of the registration packets *Design, print, and distribute advertising posters *Design, print, and distribute advertising cards	Marie Anderson
Marketing Communications	*Get an announcement in the AAW Journal and other free publications *Work with the AAW to send 3-4 announcements to regional members *Send emails to past TOC attendees and CWT members *Put up weekly announcements on Facebook *Publish Photos on Instagram	Al Miotke Marie Anderson Al Miotke Al Miotke Marie Anderson
Trade Show	*Create a layout for the space we have *Act as the primary liaison with all vendors *Develop a vendor contract with terms *Create a list of vendors we would like to have at the event that provides a good balance of products *obtain other volunteers to help with the tradeshow as needed *Contact vendors and obtain commitments	Don McCloskey & David Bertaud
Instant Gallery	*Obtain needed volunteers to cover the event in the IG. *Setup instant Gallery on Thursday of the event *Manage coverage of the IG for the duration of the event *Manage and promote the People's choice award	Marie Anderson
Auction/Raffle	*Request donations from local and international artists * Create and maintain a list of the donations * High quality Photograph each donation for the website and Auction PowerPoint. *Box each donation with a photo and name of the artist taped on the box. *Work with auctioneer to determine Auction order *Setup and manage the silent Auction *Setup and manage the Raffle *Send thank You notices to all donors	Rich Nye Brenda Miotke

Audio/Video	*Confirm that all equipment for each room is in good working order at least 90 days before the event. *Purchase any additional equipment that is needed (board approval may be needed) *Manage the installation and teardown of all the equipment at the symposium *Support AV during the symposium	Jerry Kuffel Mark Jundanian
Photography	*Take photographs of all IG items *Take photographs of overall symposium *Create DVD of the event (optional)	TBD
Tee Shirts	*Select tee shirt supplier *Obtain the tee shirt count and size from the registration chair *Order required shirts *Manage distribution of shirts at the symposium	Julie/Roger Basrak
Meals and Banquet	*General meal management with the hotel *Corotating the banquet meals with the catering staff *Coordinate the setup of the banquet room for meals and Auction	Brenda Miotke Rosemary Pagura
Signage	*Create signage for each classroom and a master rotation schedule *Get signs printed *Place signs at the symposium	Bob Leonard

CWT News

The Chicago Woodturners is an all-volunteer organization. In order to keep everything moving, we need volunteers at all levels. Opportunities are open for you to get involved: the newsletter needs an editor, the Holiday Party and Picnic need a coordinator, Odyssey, Artsapolozza and our student outreach programs need a champion, Turn-On! Chicago needs committee members. Get involved - many hands make light work.

Meet the Woodturner, Dave Jones



Each month, the Newsletter will include a short interview to introduce one of our members. Please reach out to whoever Brenda interviews to let them know you're glad they're in the club and follow up with any questions you might have about something Brenda missed. This month Brenda interviewed Dave Jones.

Dave is a recent new member of the Chicago Woodturners, having joined in February of 2021, and he has been turning for less than a year. It all started when his daughter was younger and took a shop class which included turning in high school. They decided to go to an AAW Symposium in Kansas City where his daughter was in classes there and at the end of the symposium, she won a lathe. They both enjoyed the experience. Recently Dave took classes at the Chicago School of Woodworking with both Andy Kuby and Clint Stevens.



Right now Dave is enjoying making bowls and vases but looks to expand his education at the club. He has a sweet shop set up in a large garden shed, where he has electricity and



heat/air conditioning. He is using that prize his daughter won, the Jet mini and has begun to outfit his shop with all the tools he will need.

Dave is a retired teacher - he taught Physical Education and Fine Arts. It was a job he really enjoyed doing.

Dave does have other interests beside woodturning. He has a Harley Davidson motorcycle and does a fair amount of riding. His group organizes at least one "big" ride each year. He also likes to canoe and fish. But his hobbies don't stop there, he also "plays" with model trains.

I really enjoyed getting to know Dave on a personal level and really got to Meet the Turner.

Playing the Odds from Paul Shotola

Are you a gambler? Play the odds? Feeling lucky? Maybe you are lucky. Or have been lucky. I was lucky. I played the odds. The odds caught up to me.

At the BOC work-day, I had a staved cylinder come apart. The reasons are many and varied. Starved glue joints, excessive RPM, insufficient time for the glue to properly set, etc. The reasons don't matter. It came apart anyway. A piece cut my lip. A piece smashed and cut my thumb, my turning muscle (my belly) was bruised and cut. Sure, it could have been worse. A lost eye, losing my rugged good looks, losing the use of my hand, etc. Could have been much worse. Much worse.

I've been a gambler. I've played the odds. I was lucky. After the accident, I said: 'I've been turning over 25 years, and this is the first accident I've had". Any wood shop accidents I've heard of have involved experienced wood workers, none of them had had an accident before. The odds caught up with us. The longer we work in the shop without a mishap, the closer we are to having one. The numbers march on, the odds get narrower. Not having an accident for 25 years only means that one is closer. Those are the odds.

Can we improve the odds? Increase the length of time until the inevitable? Sure. hindsight tells me that there are a number of things I could have done. Hindsight is 20/20, as you know. Lower speed, more set up time, more glue, and especially a face shield. All simple things, all free, all easy. The only excuse for not doing them is complacency. I thought that just because I hadn't had an accident for 25 years meant that I wasn't going to. I was wrong. I played the odds and the odds caught up to me.

Are you a gambler? Do you play the odds? Is your luck about to run out?

From the Safety Officer, Frank Pagura

Frank's presentation for July was First Cuts, ABCs. Every wood turner should remember the A, B, Cs.

ANCHOR. BEVEL, CUT

ANCHOR.

Set the tool firmly on the tool rest. The forces of the cut must be taken by the tool rest in a direct a manner as possible.

BEVEL.

Always begin with the handle low, so that the bevel is the first part of the tool steel that contacts the spinning wood.

CUT.

Slowly raise the handle until the cutting edge engages the wood and begins to cut a shaving. Keep the handle as low as possible while still producing a shaving.

Practice this and your A, B, Cs will not translate to ANCHOR, BEVEL, CATCH!

Be a safe and happy turner, August 2021 CWT safety tips

Chicago Woodturners Mentoring Program

For many years, the Chicago Woodturners have promoted mentoring to assist our members in learning both the basic and specialized skills needed in woodturning. Our current mentor list is posted on the website. Although this is a CWT-sponsored activity, these sessions will be organized between the student and mentor. If you would like to have your name added as a mentor, contact Al Miotke at abmiotke@comcast.net. Mentoring and classes are also available through the Chicago School of Woodworking; see their website. We have new mentors, so check the list.

Beads of Courage Work-Day, Paul Shotola



On Saturday, August 28, and again on Sunday, a group of us got together at the Chicago School of Woodworking to turn some boxes for Beads of Courage. BOC provides storage boxes for the beads that are given to young cancer patients. Patients receive beads (of courage) acknowledging that they have had surgeries, gone through chemo and undergone the myriad procedures in their cancer treatment. The least we can do for these young cancer victims is to provide storage containers for the beads they receive. Besides being a good cause, A BOC work-day gives us a chance to get together, share stories, learn new techniques and even have some fun. This work-day included a rather graphic safety lesson as well. Al and Frank will have more to say on that.

More than a dozen CWT members attended; some old reliables (Andy, Clint, Al, Brenda), some fairly new. (John De Leonardis, Todd Cohen, Kathy Bloome, Bob Shuford, Steve Bossart, Mike Canfield, Dave Bertaud, Marie Anderson, Rich Piper, Derek Cadmus). We all learned Al's technique of box making using "bird's mouth" construction and also turned some bowls to donate to the Empty Bowls auction, a charity that funds local food banks, because "someone's bowl is always empty". Frank Pagura generously donated dried walnut blanks for us to turn. The club, in conjunction with the Chicago School of Woodworking, provided lathes, supplies and shop space. A good time was had by all. The blood was cleaned up and young cancer patients and hungry citizens both benefitted.



You are all invited to participate in upcoming work days at the school. There is no charge, and you'll get a chance to see your turning buddies in a relaxed, non-competitive situation and give a little back to our community. You've worked through this pandemic alone, it's time to get together again.

Empty Bowls, Press Release



Empty Bowls for Food A Woodturning Fundraiser for Local Food Pantries

The Chicago Woodturners and the Windy City Woodturners invite everyone to join them on September 11, 2021 at the Boardwalk Shops of Batavia, located at the intersection of Wilson St. and IL Rt. 25 in beautiful downtown Batavia. Members of both woodturning clubs will be exercising social distancing and safe practices while selling bowls and other wood turned items in this outdoor pop up market to raise funds for the Northern Illinois Food Bank, the Batavia Food Pantry and Fox Valley Food for Health organizations. The fundraiser begins at 10:00 AM and will go until 4 pm or until the bowls and other hand-made items are sold out. Shoppers should arrive early for best selection.

The pop up shop will feature wooden, hand-crafted, one of a kind items produced by local artisans. Each item would make a beautiful holiday gift for your friends or family members, or perhaps you might find that 'something perfect' for your home décor.

The Chicago Woodturners and the Windy City Woodturners are Chapters of the American Association of Woodturners. These clubs and members are dedicated to woodturning education and can often be seen at local schools and civic events. Both clubs regularly participate in fund raising activities including Empty Bowls for Food, Pens for Troops and Beads of Courage boxes which benefit several local non-profit agencies.

Empty Bowls, Work Day

Members of the Chicago Woodturners (and Windy City Woodturners) attended one (or both) of the two Empty Bowls and Beds of Courage work days held during August at the Chicago School of Woodworking.

Thanks to all of those who showed up to turn, and to those who showed up to visit. In attendance were: Al Miotke, Brenda Miotke, Dave Bertaud, Mike Canfield, Todd Cohen, Kathy Bloome, Paul Shotola, Rich Piper, Derek Cadmus, Steve Bossart, John De Leonardis, Clint Stevens, Andy Kuby and Marie Anderson.

Special thanks to Shaun Devine of the Chicago School of Woodworking for supporting our efforts and allowing CWT to host these workdays.



Pens for Troops



The Chicago Woodturners sent over 1,600 pens, individually wrapped, to the Pens for Troops program. We only have about one hundred pens in stock right now for the next delivery. To arrange for delivery or pick-up of your donated pens, please contact Andy Kuby at studio@riverwoodsturner.com or 847-922-8201. Please note that Chicago Woodturners has changed our policy on providing pen kits and these will now have to be provided by each individual pen turner. In the future we may get grants to provide kits.

Education Committee

Please contact Rich Hall-Reppen if you have items you would like the committee to consider, or if you want to join the Education Committee or be put on the email list to receive notifications of future meetings. This is a very important committee – volunteer! The next meeting has not been scheduled.

STEM Program for Scouts

Rich Hall-Reppen will be coordinating our participation in the upcoming STEM Program for the Scouts. Expect more information soon.

Holiday Party

Finally, for the first time in 2 years, we are going to hold our traditional holiday party on December 14, 2021. The venue has changed from 2019 but it is an excellent location with a nice banquet hall that can hold 100 people. The event will be held at the Golf Center in Des Plaines which is just two miles from the 294 Tollway. Save the date and join us for a long overdue group meal, with some fun events including an optional gift exchange. As in past years, the charge will be \$20 per person with the club picking up the rest of the bill. More details will be provided in the coming months. Thanks To Brenda Miotke for taking the lead to organize this event.







Professional Demos for 2021

The first Virtual Professional Demonstration for 2021 was Nick Agar on March 13. No new Professional Demonstrations have been scheduled. Contact Rich Nye, or any Board member, with suggestions.

Calendar for 2021

- September 14, 2021 CWT Meeting, CLA
- October 12, 2021 CWT Meeting, CLA
- November 9, 2021 CWT Meeting, CLA
- December 14, 2021 CWT Holiday Party

For Sale, Trade, or Wanted

OneWay Lathe and Bandsaw Wanted

Roberto Ferrer has a friend who is interested in a gently-used OneWay Lathe. Please contact Elliot Bergman directly at elliotbergman@gmail.com Roberto is also looking for a large bandsaw.

Mahoney's Walnut Oil

Through the magic of bulk purchasing, Walnut Oil, Mike Mahoney's Utility Finish, is once again available to club members in 16 Ounce bottles for \$12 each. Please email Andy Kuby at studio@riverwoodsturner.com or call 847-922-8201 arrange for a pick-up.

Upcoming Tool Sale

Dennis Sullivan is off-loading some of his equipment. Motors, welding rigs, shelving, bandsaw, chopsaw, wood, dust collector, shop vac, Vicmarc lathe, turning tools, etc. The on-site sale is scheduled for September 18, 2021. Details are in the brochure which is attached to the newsletter.

Chicago Woodturners Board of Directors and Committee Chairs 2021						
President	Andy Kuby	847-922-8201	studio@riverwoodsturner.com			
Vice President	Dave Bertaud	847-878-1285	dtbwoodworks@gmail.com			
Secretary & Safety	Frank Pagura	847-524-0231	Fpagura.sr@att.net			
Treasurer	Michael Canfield	312-656-4877	mike.canfield@cavcommcorp.com			
Past President	Al Miotke	847-297-4877	abmiotke@comcast.net			
Newsletter Editor	Andy Kuby, pro tempore	847-922-8201	studio@riverwoodsturner.com			
Gallery Reviewers and Meeting Demonstrator Coordinator	Dave Bertaud	847-878-1285	dtbwoodworks@gmail.com			
Membership	Brenda Miotke Stan Herman	847-682-1176 847-303-0930	bkmiotke@comcast.net stan21@aol.com			
Librarian	Marcia Jundanian	708-352-5974	marcia@jundanian.com			
Webmaster	Scott Barrett	847-420-5155	dr@bdental.net			
Raffle	Sol Anfuso	847-963-1994	solanfuso@comcast.net			
Tools & Equipment	Don McCloskey	847-420-6978	mccloskey@ameritech.net			
Audio-Video Co-Chair	Jerry Kuffel	847-895-1614	tokuffe@gmail.com			
Audio-Video Co-Chair	Dawn Herndon-Charles	630-588-8431	dcharlesster@gmail.com			
Education	Rich Hall-Reppen	630-232-8525	rhallreppen@yahoo.com			
Demonstrations and Hands-on Classes	Rich Nye	630-406-1855	nyewoodturning@earthlink.net			
Special Events Manager	Marie Anderson	630-222-0277	Danmar12@yahoo.com			
Outreach Coordinator	Roger Basrak	847-471-2046	rbasrak@hotmail.com			



Membership in the Chicago Woodturners Association is open to all wishing to increase their turning skills through education, discussion, and critique. Dues are \$30 for a single membership and \$40 for a family. Visit our website for an application.

Meetings are held on the 2nd Tuesday of each month, 7:00-10:00 PM at Christian Liberty Academy, 502 W. Euclid Ave., Arlington Heights, IL. 60004. Please join us. All are welcome. Chicago Woodturners is a chapter of the American Association of Woodturners. Visit the website for more information.

https://www.chicagowoodturners.com https://www.woodturner.org

Woodworking and Woodturning tools for sale

Contact and sale information:


- Phone calls 847-352-8777 (please leave a voice message with name and number and includes the tool or tools you inquiring about.)
- Text messages 224-220-4820
- I am located in Elk Grove Village, IL
- I will be happy to sell items prior to my Tool Sale Event which I plan to hold on September 18, 2021.

There are no pictures for the following items, but all is for sale.

- Folding work table with clamp 22" x 20"
- Tool rack
- Pick rack, 89x22x20 cm, new in the box
- Assorted clamps
- Large verity of woodworking and woodturning tools including routers, special router tables
- 12" chop saw
- 12" band saw with extra blades
- Mechanic's cabinets, standard size and one 40" wide
- Grinders with attachments for woodturning tools
- Rotary floor stand drill
- Drill kits
- Large amount of dimensional wood and blocks for turning

Oxy-fuel welding & cutting outfit – New – Asking \$175





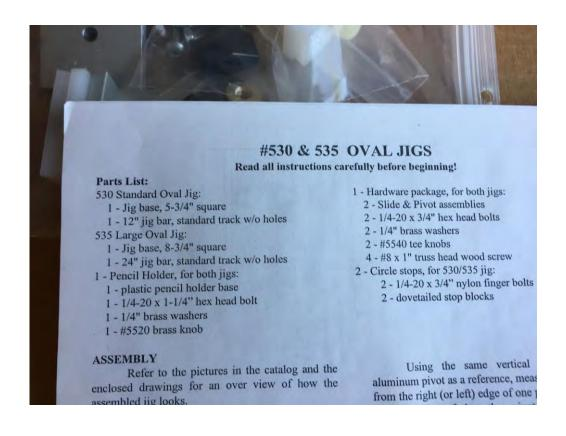
Dayton split-phase Motor LR2459

• Model 5K279C - 1/4 HP - 1725 RPM - Best Offer

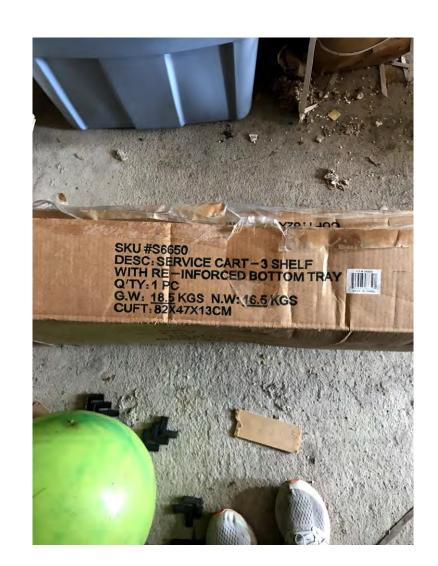


Assorted oval and round Woodhaven router jigs, new in the boxes, best offer





Three shelf service cart, new in the box, 82x47x13 cm, best offer




Performax stand for 16-32 performax sander, new in the box, best offer



Join Tech smart fence Model FR-32, new in the box, best offer





Electric hand mortar mixer, never used, Asking \$75





Viking Wet stone grinder, 250mm x 125 mm, never used, Asking \$50





Compressor air hose with reel...new....best offer



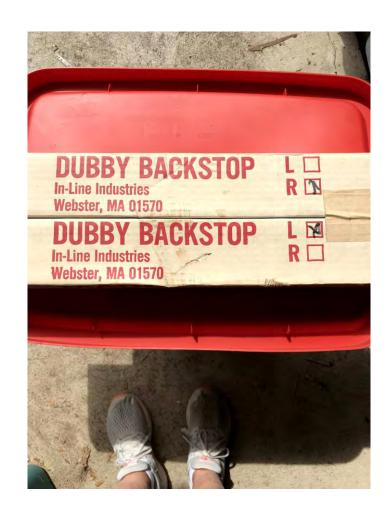
Base for grinder, best offer



Joint Ability, matched edge jointer, new in the box, Asking \$100




Dubby backstops – Left and right 2" – new in boxes, best offer





Dubby Platform 24 inch right and left, new in the boxes, best offer Page 1 of 2 pages





Dubby Platform 24 inch right and left, new in the boxes Page 2 of 2

Left platform




Some water damage on edge of left platform




Baldor motor 4.5HP, 3450RPM, three phase (VL3603TZ-SD), new Asking \$100





1hp, 3 phase, AC Century Electric Motor, new, Asking \$200





Saldatrice portable stick welding machine, new in the box, Asking \$75



Two bases for tools, best offer




Jet dust collector, used, in good condition, Asking \$175



Router table and fence, 30" x 30", new in the box, Asking \$65



57" lathe table/stand with an HTC mobile machine base, Asking \$125






Genie 5 gallon shop vac, never used, has all the parts inside canister, Best offer



Incra sliders, new, best offer



Vicmarc lathe, model VL-100, with 10" swing, Leeson variable motor, custom control box, Asking \$450, (page 1 of 2)



Vicmarc lathe, model VL-100, with 10" swing, Leeson variable motor, custom control box, (page 1 of 2)





Bowl turning tools, all have Irish grind (Ellsworth), verity of sizes, best offer





Wide verity of turning tools and woodworking tools (page of 1 of 3)







Wide verity of turning tools and woodworking tools (page 2 of 3)







Wide verity of turning tools and woodworking tools (page 3 of 3)





Porter Cable profile sander kit, new, best offer





A sample of wood for sale



